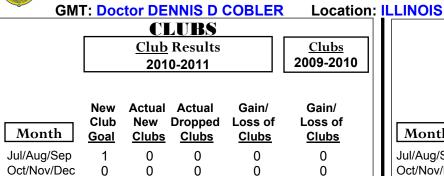
Jan/Feb/Mar

Totals


2010-2011 GMT Reports for District (or Undistricted) District 1 F

0



0

Club Results 2010-2011 Goal, New, Dropped, Gain/Loss 1 0.8 0.6 0.4 0.2 Jul/Aug/Sep Oct/Nov/Dec Jan/Feb/Mar Goal Actual Dropped Gain Loss Comparison of Club Gain/Loss



YTD Status Quo Clubs 2010-2011

Status Quo Clubs Compared to Status Quo Members

6
4
2
0
-2
-4
-6

Jul/Aug/Sep Oct/Nov/Dec Jan/Feb/Mar

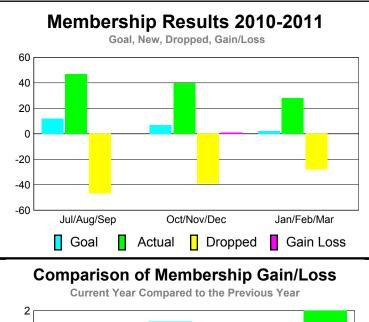
Status Quo Clubs

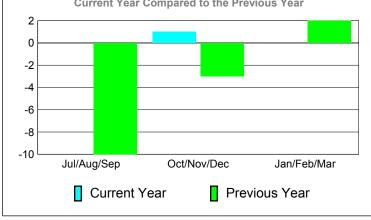
Total Status Quo Members

ILLINOIS GMT CA: 1

	<u>Membership</u> Results 2010-2011				<u>Membership</u> 2009-2010
Month	Net Memb <u>Goal</u>	Actual New <u>Memb</u>	Actual Dropped <u>Memb</u>	Gain/ Loss of <u>Memb</u>	Gain/ Loss of <u>Memb</u>
Jul/Aug/Sep	12	47	-47	0	-10
Oct/Nov/Dec	7	40	-39	1	-3
Jan/Feb/Mar	2	28	-28	0	2
Totals	21	115	-114	1	-11

MEMBERSHIP





Gender Comparison 2010-2011

